


WEEKLY ROUTINE OVERVIEW


Each week your students will go through the same set of tasks to help them become familiar with that specific prefix or suffix. Here is an overview of what students will do each day of the week.

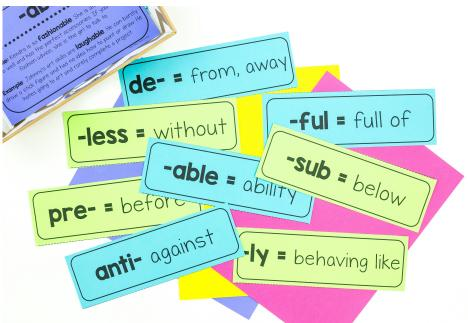


- Monday Students read two examples that contain words with the affix of the week. Students make a prediction for what the think the affix means.
- Tuesday Students look up the actual definition of the affix in a dictionary or other reference tool.
- Wednesday Students draw a picture that will help them remember what the affix means.
- Thursday Students go on a hunt for other words that contain the affix of the week.
- Friday Students select 2-3 words and use them in a sentence to confirm they understand the meaning of the affix.



WHAT'S INCLUDED?






- Affix of the Week PowerPoint
 If you want to do this routine whole
 group, the PowerPoint presentation
 allows you to display the Affix of the
 Week and sample sentences for your
 students to see.
- Affix of the Week Cards

 If you would rather students complete this individually or in a center, these half page cards display the Affix of the Week and sample sentences.
- Student Recording Book/Worksheets

Students can either create an affix of the week booklet or use a new worksheet each week to complete the specific daily tasks each week.

WHAT'S INCLUDED? (cont.)



Teaching Guide

All the information you'll need as a teacher is included in the teaching guide. It gives helpful tips for how to use this routine in your classroom and also includes the definition, and examples of each affix.

Digital Version

If you are teaching virtually, you can still use this resource. There is a digital version created using Google Slides.



TEACHERS LOVE THIS RESOURCE!

Check out what teachers have to say about this resource.



Great resource! Wonderful addition to my embeds word study. Students found this easy to follow and enjoyed looking for the prefix and suffix of the week in their books. Very little prep and no modifications necessary.

-Ashleigh B.



My students really like doing research to find out what the affixes mean. This is a great and simple way for students to investigate what they mean and ways to apply them in their writing.

-Combo Teaching



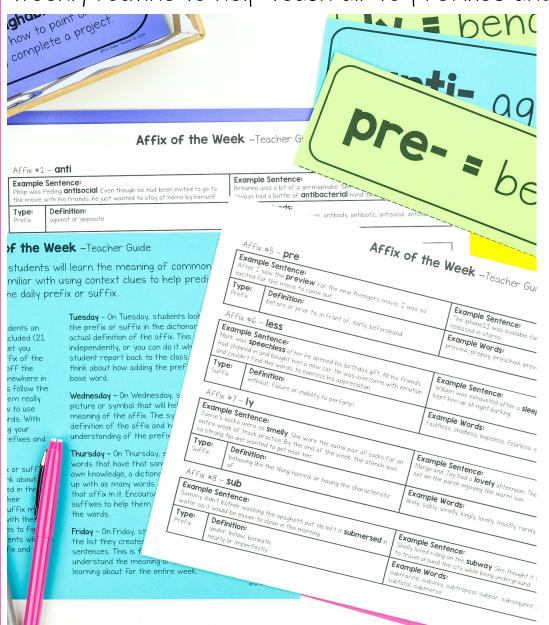
This has been a great resource for my kiddos as we prep for state testing. I'm looking forward to using it throughout the school year next year...it's a great resource!

-Jennifer Ziegler



AFFIXES INCLUDED

This resource includes 40 common affixes (prefixes and suffixes). You'll get the same weekly routine to help teach all 40 prefixes and suffixes.



21 PREFIXES:

- anti-
- de-
- pre-
- sub
- re-
- un-
- mis-
- semi-
- mid-
- non-
- ex-
- micro-
- dis-
- extra-
- im-
- inter-
- over-
- co-
- super-
- in-
- tri-


19 SUFFIXES

- -able
- -ful
- –less
- -ly
- –er
- -ing
- \bullet -ment
- \bullet -tion
- -ship
- –ness
- –ed
- –ed
- -ology
- –ive
- –ism
- -ous
- –est
- -en
- −ic



Hey! Let's be friends!

Click the icon below to follow me on social media.





Looking for new ideas and easy-to-implement strategies?

Tune in to the <u>Stellar Teacher Podcast</u> each week to hear me share actionable strategies that will help take you to the next level of your teaching career!

Click HERE to listen!

