
Includes 30 Exit Ticket Sticky Note Templates
















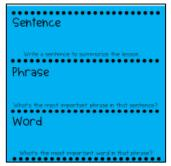


















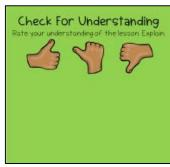













Titles of Exit Tickets Include:

- 3-2-1
- My Top 5 List
- The Most Important Thing...
- Comment/Question
- Tug-O-War
- Watermelon/Tiny Seed
- Draw-Label-Caption
- Stop, Slow, or Ready to Go?
- Extra! Extra! Read All About It!
- Check for Understanding
- Multiple Choice Question
- True False Question
- 10 Words or Less
- One Thing I discovered
- I noticed...





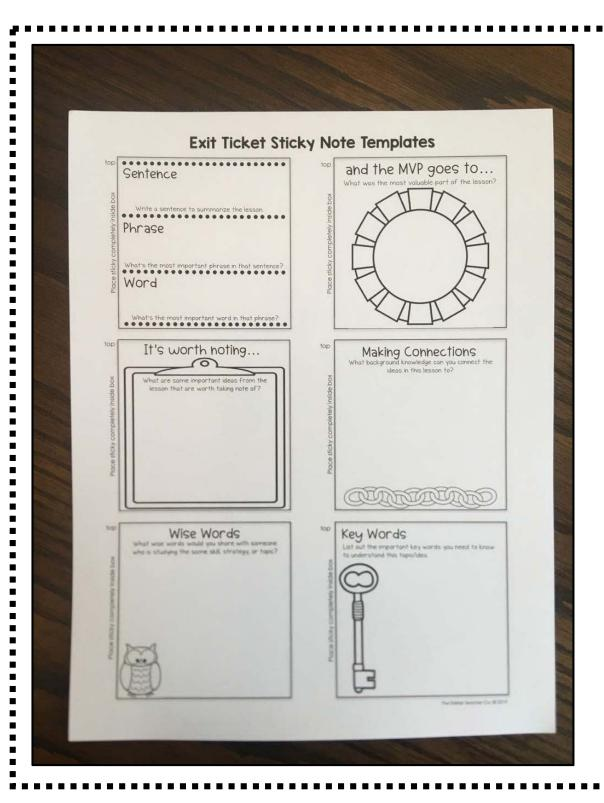


- In My Teacher's Shoes
- My A-Ha Moment
- It Really Stuck!
- #Lessonslearned
- What Would You Pack?
- Brain Dump
- What's a Picture Worth?
- Text Me Your Takeaways
- Lused to Think...
- Sentence, Phrase, Word
- It's Worth Noting...
- Wise Words
- And the MVP Goes To...
- Making Connections
- Key Words









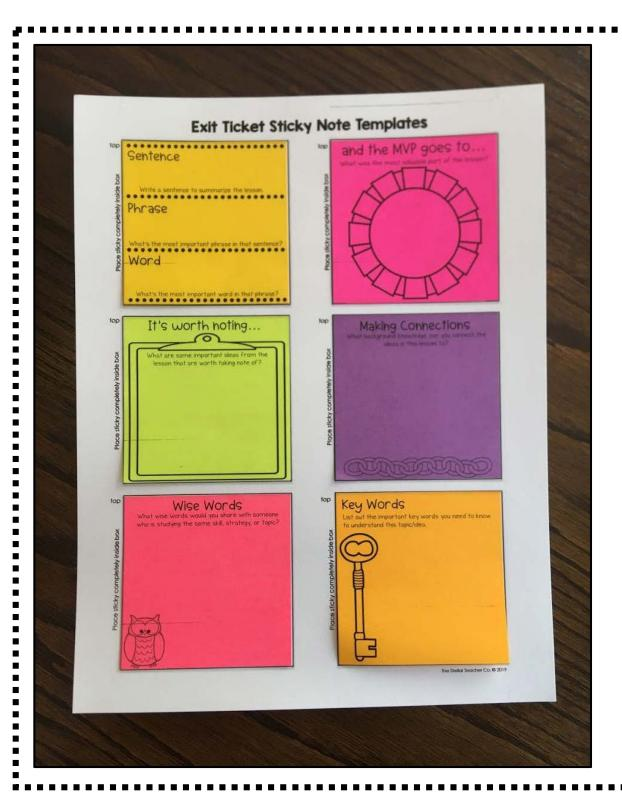
Step I: Print the template.





Step 2: Put sticky notes on template.

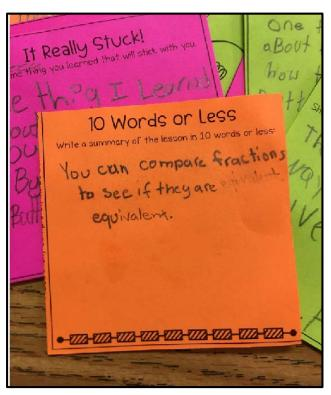


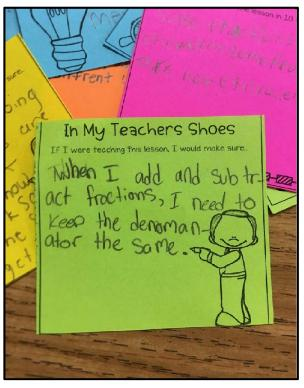


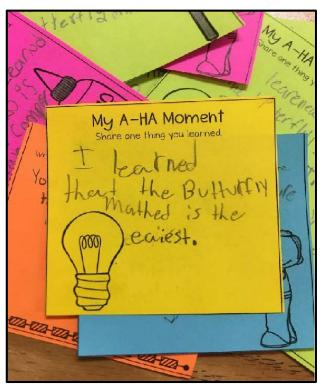
Step 3: Run through the printer again.



Great for Formative Assessments!







Each template gives students a space and a different prompt to share their thinking after a lesson. It is a great tool to see what they learned!




Sample Templates


Exit Ticket Sticky Note Templates



top	My Top 5 List If this lesson had a top 5 list, what would be on it?
Ae box	5
Place sticky completely inside box	4
cky comp	3
Place sti	2
	1
ı	









Exit Ticket Sticky Note Templates









